

...connecting to the aftermarket

CTUKI02 KIA INFODAPTER



INSTRUCTION MANUAL



ABOUT

The Connects2 Infodapter for Kia vehicles allows climate control information to be displayed on any aftermarket head unit with rear camera input. The Infodapter also allows the use of the steering wheel controls with almost every steering wheel control compatible head unit on the market and retains the OEM reversing camera if equipped.

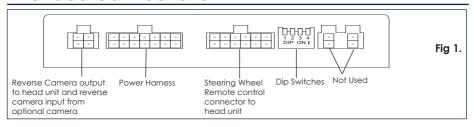
DIP SWITCH SETTINGS

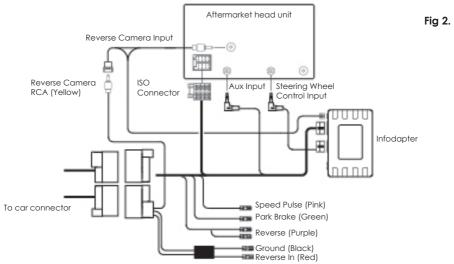
See Fig 1.

Up = Off, Down = On

- 1: On = Pioneer Head Units. Off = All Other Head Units
- 2: Setting for reverse camera. On = PAL, Off = NTSC. The default setting is Off (NTSC).
- **3:** Resets the display settings back to default. If the display settings have been manipulated in a way that it is no longer possible to make adjustments, change the DIP switch #3 from Off to On and back. This will reset the screen settings to the factory defaults. During this procedure the screen background will change to red. While the background is red, no settings can be made.
- 4: Not applicable

Interface Connections





Steering Wheel Controls

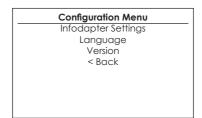
- 1. Speech
- 2. Track Up/Down



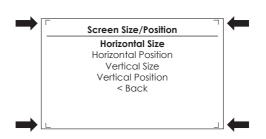
Fig 3.

Configuration Menu

To access the menu, **push and hold the speech button** for 2 seconds (Fig. 3).(if no speech button, pick up can be used) This will enable the configuration menu. To navigate through the menu options use the **Track Up/ Track Down buttons**. To select a menu option, push the **speech button once**.



- Infodapter Settings
- Screen Size/Position Make sure all 4 corner markers
 are touching the corners of the
 aftermarket head unit display.



Configuration Menu...continued

 Picture Settings -Adjust Brightness, contrast and colour saturation.

Infodapter Settings

Screen Size/Position
Picture Settings
Preferences
<Back

Preferences -

Driver Position - Select Left or Right depending upon vehicle configuration.

Park Brake Source - Set to Speed, Brake or Always On.

Restore factory settings - Reverts all Infodapter settings to factory defaults. (This does not restore vehicle settings)

Preferences

Driver Position Right
Park Brake Source Speed
Restore factory settings
< Back

Legal Information

Please consult the relevant road traffic laws governing the country in which this product is being operated. No liability is accepted for material damage, loss or personal injury, directly or indirectly, from installation and operation of this product. This product should only be operated when safe to do so.